

Formula65 / High / Extreme

High protection class emergency luminaire: High protection class exit sign luminaire: Casing with convex light-emitting surface and clear cover with click fasteners. Lighting control is provided by a plastic reflector. The Formula65 High and Extreme version comes with M26 cable entries. The Formula65 Extreme version comes with integrated heating so that it can also be used outdoors at ambient temperatures from -40°C to +40°C.

Versions for surface wall mounting and surface ceiling mounting or with additional accessories for recessed wall mounting (solid walls), recessed ceiling mounting (hollow ceilings) and wire or rod suspension mounting.

















Mounting types with accessories







Technical data

Mounting options: surface or recessed wall mounting, surface or recessed ceiling mounting, suspension

Body: polycarbonate, white (RAL 9003)

Cover: polycarbonate, clear Reflector: polycarbonate, white Display pane: methacrylate, printed

Decentralized supply

Protection class: III Mains supply: 24 V +/- 20% DC

Battery supply: 24 V +/- 20% DC

Ambient temperature:

-10 to +40 °C


Central supply

Protection class: II

Mains supply: 198V-254V/50Hz

Battery supply: EVG: 110V - 276V Sleb/Alog: 176V - 276V

Ambient temperature: -10 to +40 °C



Decentralized / Central supply

	[EVG]	[SLEB]	[ALOG]	LED	P	Ф *** 	P =	S~ P=
Surface wall mounti	ng, surface c	eiling mountii	ng¹					
TB16025-S24	TB16023	TB16024	TB16025	12	3,2 W	550 lm	4,3W	11,0 VA / 6,4 W

¹ For recessed wall or ceiling mounting in cavity walls or hollow ceilings or suspension, bracket mounting please order required accessories separtely.

Order code	unting accessories separately Description				
Oluei Coue	Description				
F0F040	Adamta for consider consider				
F95943	Adaptor for suspension suspension				
F95600	Rectangular suspension: 250 mm				
F95601	Rectangular suspension: 500 mm				
F95602	Rectangular suspension: 1000 mm				
F95401	Wire suspension: max. 1200 mm				
FB19040	Box for recessed mounting for solid wall or ceiling				
FB19048	Box for recessed mounting for solid wall or ceiling (for High and Extreme version)				
FB19041	Kit for recessed mounting in hollow wall or ceilings				
FB19049	Kit for recessed mounting in hollow wall or ceilings (for High and Extreme version)				
RA03	Additional battery to double the power (NiMH 3.6V / 1.7 Ah)				

Please order add	litional accessories separately
Order code	Description
 FB12194	Wire quard

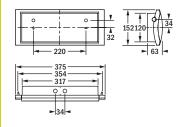


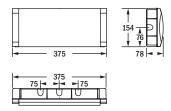






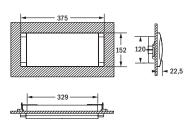
Formula65



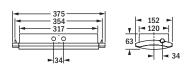


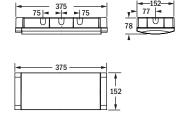
recessed wall mounting

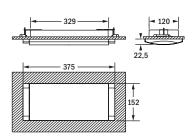
solid walls



surface wall mounting







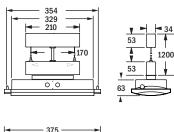
surface ceiling mounting

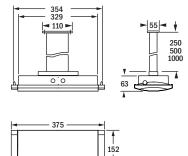
recessed ceiling mounting solid ceilings


recessed ceiling mounting hollow ceilings

recessed wall mounting

hollow walls



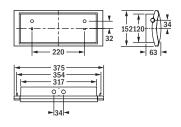


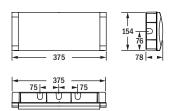


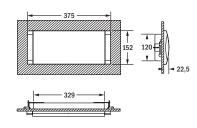
for suspension rod

for wire suspension

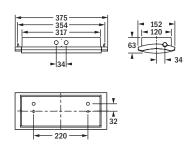
Formula65 High and Extreme



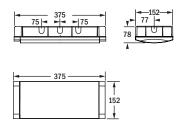




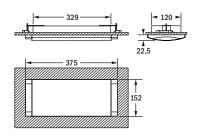
surface wall mounting



recessed wall mounting solid walls



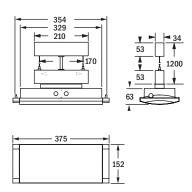
recessed wall mounting hollow walls

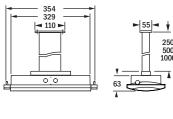


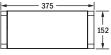
surface ceiling mounting



recessed ceiling mounting hollow ceilings







for wire suspension

for suspension rod